AMPLIFIERS

T4026 Series Medium to High Power Millimeter TWT Amplifiers

26.5 - 40.0 GHz • 10-200 watts, Minimum Rated Power

Instruments for Industry, T4026 Series Amplifiers provide outstanding RF performance. Our "T4026 Series" products are a mature design but incorporate the latest features with respect to control and monitoring. These amplifiers are "State of the Art"; have field proven reliability and unsurpassed performance as the best in the industry. These products are available in a wide range of power levels from 10 watts to 200 watts in the 26.5GHz-40.0GHz frequency range.

Operation safety and ease of use are paramount in *IFI* product designs. The IFI T4026 Series include a full complement of RF and hardware protection systems including high VSWR, over-current and voltage protection as well as redundant thermal and airflow sensors to prevent the TWT from overheating. In addition, the T4026 series includes a state-of-the-art interface that is sophisticated, comprehensive, but yet simple to use. Our amplifiers feature modular construction and this concept of modular design minimizes internally produced EMI signal leakage and provides easy access for field service and rapid turnaround at depot level repair facilities.

The backlit LCD screen shows forward/reverse power indication, system status and self-diagnostic information. All the amplifier operating parameters are simultaneously available in the amplifier front panel display as well as over the remote bus. Selection switches allow you to switch the amplifier to the desired mode of operation for local control if the unit is not being operated remotely.

For computer automation both an RS-232 and IEEE-488 interface are included. To meet individual application needs, the T4026 Series amplifiers can be easily customized with harmonic filters or other options. With this capability and its reliable elegant design, the T4026 series amplifiers are the perfect amplifier for your microwave needs. *IFI* offers different size packages and configurations to best suit your application. A product and design built to last!

IFI RF Power Amplifier Features:

- Instantaneous Broadband Frequency range
- ∞ Modular Design Construction
- ∞ Rugged Construction & High Reliability
- ∞ Backlit LCD Display
- ∞ Integrated Force Air Cooling
- ∞ Self-diagnostic circuitry
- ∞ IEEE-488 interface, RS232 & Ethernet Remote available
- ∞ Solid State Power Supply





Models & General Specifications:							
Model	Frequency	Rated Power	P1dB Power	Gain	Mains	Weight	Size
Number	Range (GHz)	(watts minimum)	(nominal)	(dB min)	(kVA)	(Pounds)	(Inches)
T4026-10	26.5-40.0	10	8	40	0.7	45	5.25"H x 19"W x 24.00"D
T4026-25	26.5-40.0	25	10	44	0.8	45	5.25"H x 19"W x 24.00"D
T4026-40	26.5-40.0	40	20	46	0.9	45	5.25"H x 19"W x 24.00"D
T4026-50	26.5-40.0	50	25	47	1.0	45	5.25"H x 19"W x 24.00"D
T4026-80	26.5-40.0	80	35	49	1.8	80	14.0"H x 19"W x 25.25"D
T4026-100	26.5-40.0	100	45	50	1.9	90	14.0"H x 19"W x 25.25"D
T4026-125	26.5-40.0	125	50	52	2.0	100	14.0"H x 19"W x 25.25"D
T4026-200	26.5-40.0	200	100	53	3.5	200	2x 14.0"H x 19"W x 27.00"D

Instruments For Industry

903 South Second Street · Ronkonkoma, NY 11779 · 631-467-8400 · 631-467-8558 · sales@ifi.com · www.ifi.com

AMPLIFIERS

T4026 Series Medium to High Power Millimeter TWT Amplifiers

26.5 - 40.0 GHz • 10-200 watts, Minimum Rated Power

Standard Features for IFI T4026 Series TWT Amplifiers

Standard	
Features	

VSWR Reflected Power Protection, the unit operates without damage or oscillation into any magnitude of phase or load impedance, Open & Short Circuit Protection.

* Alternate Prime Power (specify at time of order)

GPIB IEEE 488 & RS232 Remote Control

RF Sample Port on the Front Panel, 112R for rear panel

Internal Pre-amplification to obtain rated output power with an input level of 0 dBm or less.

RF Input/Output Connectors on the Front Panel, 118R for rear panel

Internal Systems Diagnostics & Status Indicators

Filament/Beam Elapsed Time Metering in hours

RF Safety Interlock

Forward/Reflected Power Indication simultaneously on Front Panel display

Specifications:				
Frequency Range:	As Specified in Model Table			
Rated Output Power:	As Specified in Model Table			
Gain @ Rated Power:	As Specified in Model Table			
Prime Power:	As Required for Customer (Some are listed below)			
Input/output Impedance:	50 ohms			
RF Input/ Sample Connectors:	Type K Female, unless specified otherwise			
RF Output Connector:	WR28			
	Other waveguides available by request or specification (see Option 117)			
Input VSWR:	2.0:1			
Output VSWR:	2.5:1			
Operating Temp:	0° to 50° C			
Non-operating Temp/Altitude:	-40° to 70° C (50,000 feet max)			
Humidity:	95% without condensation			
Operating Altitude:	10,000 feet			
Cooling System:	Air cooled, self-contained			
Modulation:	All types, AM, FM, Pulse			
Configuration:	Rack Mount as specified in Model Table, or Cabinet Integrated as needed			
Spurious Outputs:	<-60 dBc nominal			

Standard Prime Powers:

100, 115, 120 VAC $\pm 10\%$ 50/60 Hz, single phase

200, 220, 230, 240VAC ±10% 50/60 Hz, single phase

100/200VAC, 115/208 or 200/220/230/240VAC $\pm 10\%$ 50/60 Hz, three phase Wye or Delta and/or 400 Hz power is available.

Special Prime Powers other then listed are subject to availability

Some Available Options for IFI T4026 Series TWT Amplifiers				
Option 103 G/D:	VSWR Reflected Power Protection "Graceful Degradation Feature" which will automatically reduce the input drive and fold			
	back the output power when the average reflected power exceeds a preset limit of 3.0:1.			
	The unit operates without damage or oscillation into any magnitude of phase or load impedance.			
Option 110-1E:	GPIB IEEE-488 RS232 and Ethernet Remote Control			
Option 110-2:	GPIB IEEE-488 and RS 422 Remote Control			
Option 110-3	GPIB IEEE-488 and RS 485 Remote Control			
Option 113:	Chassis Slides for 19" Rack Mounting			
Option 118F or R:	Front Panel RF Connections 118R for Rear Panel RF Connections			
Option 123F or R:	Reflected RF Sample Port -40, -50 or -60dB N or SMA. Front or Rear Panel			

Instruments For Industry

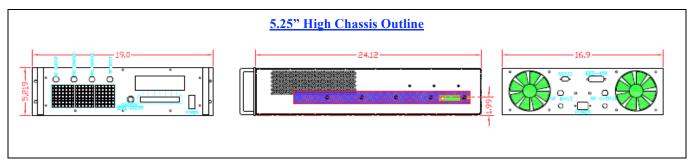
903 South Second Street · Ronkonkoma, NY 11779 · 631-467-8400 · 631-467-8558 · sales@ifi.com · www.ifi.com

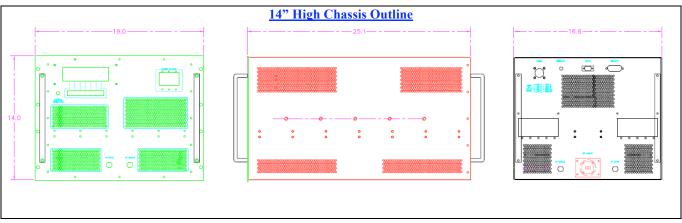
AMPLIFIERS

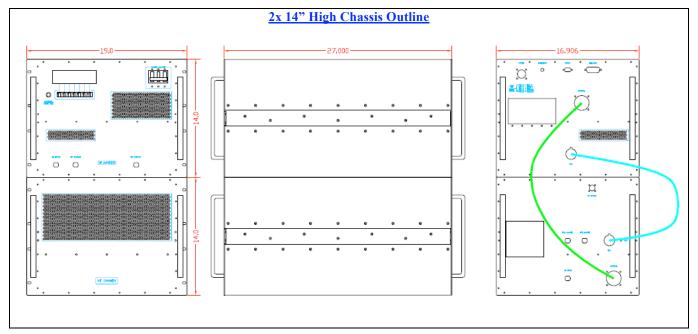
T4026 Series Medium to High Power Millimeter TWT Amplifiers

26.5 – 40.0 GHz • 10-200 watts, Minimum Rated Power

Outline Configurations:







Instruments For Industry

903 South Second Street • Ronkonkoma, NY 11779 • 631-467-8400 • 631-467-8558 • sales@ifi.com • www.ifi.com